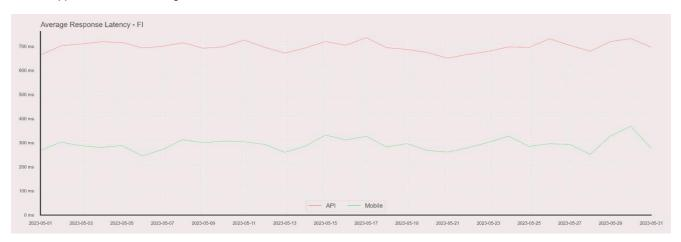
## **PSD2 API Performance statistics for Finland – May 2023**

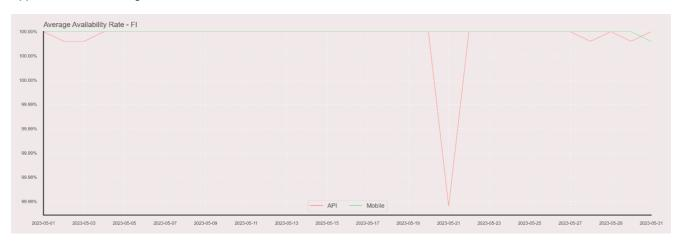
## **Average Response Time**

The chart below contains the average response time in milliseconds per day, for Handelsbanken's PSD2 APIs as well the Mobile App and Online Banking services.



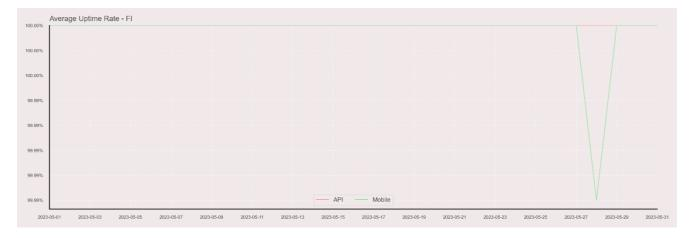
## **Availability Rate**

The chart below contains the availability rate as a percentage per day, for Handelsbanken's PSD2 APIs as well the Mobile App and Online Banking services.



## **Error Response Rate**

The chart below contains the error response rate as a percentage per day, for Handelsbanken's PSD2 APIs as well the Mobile App and Online Banking services.



Please note: where there is one colour displayed in the graphs, it means the online services have the same result.